Choose **Ultimate Impostrip®**

Benefits

- + Cost effective
- + Fast & Powerful
- + Flexible & Dynamic
- + Easy-to-use & Intuitive
- **+** True Hybrid Printing

Testimonials

"With Ultimate Impostrip®, the work is organized automatically, and we save time and money. -With Ultimate Impostrip[®], we were able to switch right away to printing batches of orders instead of single books; we were able to load thousands of files instead of only a few dozen at a time."

– Lupa

"Ultimate Impostrip[®] worked spectacularly creating large imposition files of orders. It has allowed us to grow our business, finishing hundreds of orders daily, that otherwise would not be possible.

– Cober

"Ultimate Impostrip® is designed to be very flexible with page sizes, as well as support for all of the various imposition requirements of a mixed digital and offset production facility. Markond



Automation Drives Results

Automation drives results in printing. This is the foundation of all Impostrip® product developments and today, Print Service Providers worldwide benefit from increased productivity in a digital and hybrid environment. Impostrip® is about flexibility, power, speed and ease of use.

Ultimate TechnoGraphics invented digital imposition with the first release of Impostrip[®] in 1989 and has continued to play a leading role in the market by providing the most innovative imposition products. Ultimate TechnoGraphics today leads in imposition and finishing automation software solutions because of its deep understanding of the print manufacturing process. The company has a rich history of providing and integrating imposition technologies into hardware and workflow solutions for print and finishing industry leaders.

	ward			
7 4				nns












Ultimate TechnoGraphics Inc. contact information

sales@imposition.com ++1.514.938.9050 ++1.800.363.3590 www.imposition.com

300 Leo Pariseau, Suite 2120, Montreal, Quebec, Canada H2X 4B3

Follow us on social media! f 🖸 У in



Pick the right Imposition Automation Solution for your needs

3 packages to choose from depending on your print environment

Ultimate Impostrip[®] Automation


Ultimate Impostrip[®] Scalable

The flagship solution delivering demanding applications.

Ultimate Impostrip[®] PassGate

The advanced solution for photo prints streaming and high-volume photobooks production.

Ultimate Impostrip[®] was designed with productivity in mind for all print applications



Ultimate Impostrip®

Automation

Superior Imposition Automation Solution

FEATURES

Easy Automation Hot Folders or XML connectivity with universal XML mapper

Intelligent Imposition Agent Automatically selects the best layout for your job

Easy Template Making Origami virtual paper folding for easy template making

Dynamic Ganging

No templates needed! AutoFlow Ganging for press and paper utilization optimization by grouping different jobs

Dynamic Templates[™]

Allowing the use of the same imposition layout for multiple size jobs simultaneously

Balance Section Template Numbering Sections that are entire single rows or columns, but not both

Multi-web and multi-template imposition

Adapt the imposition to web-fed presses requirements

Dynamic Barcodes For job tracking, quality control and finishing automation

Marks Profiles Define the relative position of marks on focused pages

Banner Profiles Automatic insertion of configurable banner sheets and banner pages with variable content and barcodes

PDF optimization and PDF/VT imposition (optional) Unparalleled performance for high volume transactional or variable data work

Advanced Offset Features More flexibility with color bar profiles, spot color and plate layouts

True Shape Nesting (optional) Create optimized layouts for true shapes using AutoNesting or impose files from the die library

Ultimate *Impostrip*[®] Intuitive User Experience Dramatically simplified navigation, improved visual, clarity and ease-of-use EN - 🌣 Top 1 Top 2 Bottom 2
 0
 41
 44
 5

 4
 4
 4
 4
 4

 4
 4
 4
 4
 4

 4
 4
 4
 4
 4

 4
 4
 4
 4
 4

 4
 4
 4
 4
 4

 4
 4
 4
 4
 4

 4
 4
 4
 4
 4

 1
 44
 4
 4
 4

n Job Monitoring 🗁 Hot Folders 💥 Marks Design 🔀 Template Editor 🙎 Marks Profiles 🖺 Banner Profile Name ∅ # Top ß 🖌 age Size 6.5 in x 11 in Plates per Signature t X: 0 Y: 0 Page Image Adjustment X: 0 Y: 0 ۍ ይ 와 🏷 188 🗟 % 🛱 ۵ 🛛 25 28 21 24 s 1 O N **+ +** - 🕇 🕨 17 32 29 20

Ultimate Impostrip®

Scalable

High Volume Imposition Solution

FEATURES

ALL FEATURES OF AUTOMATION PLUS THE ABOVE +

Scalable Server Solution

Combine multiple servers to meet the highest performance requirements

Job Manager

Distribute jobs the most efficient way across all available servers, insuring maximum throughput

Additional imposition servers (optional) Add as much imposition power as needed to meet your production requirements

Advanced Stacking Options

Batch files in an automated way based on optimizing stacks of similar or different jobs

Ultimate Impostrip[®]

PassGate

Photo Prints Streaming and High-Volume PhotoBooks Production Solution

FEATURES ALL FEATURES OF AUTOMATION AND SCALABLE PLUS THE ABOVE **↓**

Photo Batching Optimization Batch high-volume photo files from digital print online photo ordering

JPEG-PDF inputs

Automated JPEG conversion and rotation and the ability to use a PDF workflow

Multi-lane Optimization

Laying photo orders in same lane with a logic of First In, First Out

Ribbon Finishing Type Rearranging photo orders to minimize the generation of blank pages

Back-Side Printing Automation Allow adding valuable information to the back of the photo for maximum customization and photo tracking





To see full list of features. visit

www.imposition.com/impostrip



EGRATION





Cuts waste Reduces costs

validating jobs before printing

by eliminating paper waste due to test runs.

Faster turnaround by reducing setup of make-readies.

Increases accuracy_

by running consistent setups each time.

Increases quality ______ by fini

by finishing documents the right way, the first time.



Ultimate TechnoGraphics

solutions for print industry leaders.

Ultimate TechnoGraphics Inc.

sales@imposition.com | +1.514.938.9050 (+1)800.363.3590 www.imposition.com

300 Leo Pariseau, Suite 2120, Montreal, Quebec, Canada H2X 4B3

Twitter accounts --> @PrintImposition | @Impostrip

contact information

Automation drives results in printing. This is the foundation of all *Impostrip*[®] and *Ultimate Bindery*[®] product developments and today, Print Service Providers worldwide benefit from increased productivity in a digital and hybrid environment. *Ultimate TechnoGraphics* invented digital imposition with the first release of *Impostrip*[®] in 1989, and has continued to play a leading role in the market ever since while providing the most innovative and progressive imposition products, such as *Ultimate Bindery*[®]. Ultimate today leads in imposition and finishing automation software solutions. The company has a rich history of providing and integrating imposition technologies into hardware and software workflow



Ultimate

Voor Reflowes

Finshing

Touch

Ultimate

Bindery



-

Saddle Stitcher

3 Face

Eliminate the bottleneck in finishing

Ultimate Bindery® validates jobs for finishing and delivers specific and precise finishing deliver consistent quality by standardizing job setup and finishing flows. Ultimate Bindery® automation and the generation of accurate data to complete these tasks automatically.

If your business relies on short-runs, web-to-print, hybrid printing, variable data printing, on demand books or transactional printing, complete your workflow with this key component for best-in-class finishing automation.

Finishing Workflow Enabler

Ultimate Bindery[®] is a stand-alone software solution that easily integrates into prepress workflow. It operates as an agent between the jobs in prepress and the post-press finishing in different quantities, on the fly, with no manual make-ready.

Preflighting for finishing

Beyond automation, Ultimate Bindery® offers the benefits of validation. It is a hub for the finisher it intends to use. Ultimate Bindery prevents inaccurate impositions to be sent

Plug n' Play

Ultimate Bindery[®] delivers a plug'n play application, integrating a prepress or print server

Device Drivers

Ultimate Bindery[®] has two components, the core product and the drivers for your varying finishing devices. It currently supports 20 drivers from 7 different manufacturers and the list

When you produce 1,500 or 2,000 jobs per month, even two minutes per setup represents a significant saving for us. Manual job setup can vary between operators and thus, changes the outcome. Manual setups can cause errors in bleed trimming causing waste.

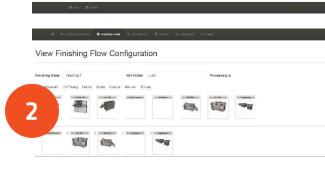
– U.S. Inplant Printer Testimonial

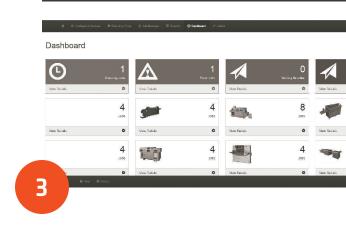
Rooster IMC is a user of Ultimate Bindery® Software to eliminate manual make-ready on the booklet makers. These automated booklet production lines allow the company to considerably reduce delivery time, eliminate make-ready time and paper waste.

Source: Australian Printer Magazine



	Job Name	UBID 🕴	Job ID 0	Finishing Flows	Processing	Status 0	Submit
С	Junewation Biocards	1	10	Finishing 1	Automotic	Walking Neartine	2014-00
C	BC PulshPullery Landes Podrail Blead	2	12	Frishing 1	Automatic	Walling Infina	2014 08
С	Utimate_HostCard_Ad5_Bleed	3	13	Finishing 2	Manual	Rurning	2014-08
С	BizCard_Impost/ip_NoBleed_Duplex	2	15	Finishing 2	Manual	Validated	2014-09
С	Bea Reeduce Field	5	11	Finishing 1	Anternatic	Completed	2014-00
С	Hunkeler Innovation Days Filyer	6	12	Finishing 1	Automatic	Emor	2014 09
C	Utimate_HostCard_Gd5_Bleed	6	13	1 inshing 2	Manual	Waiting Intine	2014-03
C	BC PolishPollery Landes - Landscape Bleed	8	15	Fitishing 2	Manual	Variation .	2014-03







IS NOW MADE POSSIBI WEBSITE

The installation is flexible and can be done on a single computer, in a client-server environment or in a private cloud, and will also soon be available on a public cloud



1 Finishing Automation

Ultimate Bindery[®] is an automation tool that makes touch-less end-to-end workflow possible and profitable. Ultimate Bindery® offers a responsive web-based user interface allowing the management of finishing automation from a computer or a tablet. Operators and managers can now define and manage JDF finishing flows and automate each bindery device, each operating a specific finishing transformation on a printed project, from any location.



With a simple drag and drop, you can create, manage and edit a single or multi-vendor finishing workflow. Selecting your chosen devices is done in just seconds using available sorting filters. Finishing Flows can be set using Hot Folders or XML and can receive jobs automatically or highly optimized production. *Ultimate Bindery®* allows you to manually validate your finishing flows to facilitate the configuration phase.

Dashboard and Reports

Quickly see how many jobs are running, in error, on hold, as well as see how many jobs have been submitted to the different finishing devices with the visual dashboard. Along with shortcuts to the Job Manager, the dashboard also has shortcuts to the Reports section. This section contains the history of processed jobs which can be sorted and filtered. Data can also be exported to CSV, Excel or PDF format. An XML audit file can also be sent back to your management system for accounting and tracking.

4 Device Configuration

The configuration of devices is easier than ever. Ultimate Bindery[®] has built-in smart forms dynamically presenting configuration options based on the information you are filling in and allows you to customize your device's image. With a few mouse clicks, you can configure your device's network location and default specifications. Browsing a full list of devices is made possible using a table with the ability to sort and filter.

5 User Management

Create, edit and delete user accounts and assign user rights to view, edit or delete data of the different sections. The main administrator can also define account preferences such as database clean up options and more. Users can individually choose one of the software's multiple available languages. For a full list of options and languages, please refer to the website.

6 Job Management

View active jobs and quickly sort them out according to color-coded job status, selected Finishing Flow, creation date and more with the ability to validate jobs on hold, resubmit jobs, view validation errors or device timeout errors, read the error detail containing specific imposition mismatches, etc. Ultimate Bindery[®] can also return information to the MIS for complete reporting purposes

n •	Contigured Devices 21 Houstong Ho			
nfigu	red Devices			
10 • ent	tidan.			Search.
	Make	÷ Model	÷ Image	Configured Device Name
10	C P Bearg	FAAF	-	RMF
18	Uaeho	I-Cutter 700	-	-Outler /00
۰û	Duplo	DC-645	-10	DC-645
10	Generic	3 Face Trimmer		3 Face Trimmer
18	Generic	Guilictine		Guillotine
í û	Horizon	BQ-2707	48.	BG-270V
10	Barbon	HT SCC	NIG	HT_MC
/ 11	l echau	Paperceacy		Разенево,

n 🗛 🕹 Contrournel Livences 🖆 Hinselsing Hows 🛇 Job Manager 🖩				G
Jser Profile				
Details	Privileges			
irst Name	Menus	View	Edit / Process / Extraot	Delete
Fails	Configured Devices	2	8	
ast Name	Enishing Hows	~	*	
Gji	Job Manager	20	2	
mail	Bepots		ž	
coussin @gmail.com	isiports.	×	*	
Change password	Deshboard	2	8	
Pl Agram	A: her in	30	×	

Job Manager

											Show / hide col.	inte
Show 10 + entries									Search:			
	Job Name 🕴	UBID	Job ID 0	Finishing flows	0 Processing	Status	.0	Submited Time	. 0	Creation Time		-
VECů	JalicWatson Biska	3	-0	Finishing 1	Automatic	Error				2014-09-22 11	15	
►C ii	BC PolishPortery I	2	12	Finishing 1	Automatic	Running		2014-09-17-11-16		2014 09 18 11	16	
✓►C前	Utimate_PostCard	3	13	Linishing 2	ttanual	Wating Inline		2014-08-03 01:10		2014-08-02 01:	10	
✓►C ii	BizCard_impostrip .	4	1.5	Finishing 2	Menual	Expr		2014-09-17 01:12		2014-09-17 01	12	
V D G B	Taka Frecharie Final	5	15	Finishing 1	Airbrialic	Completed		2014/09/17/01 12		2014/09/17 01	12	
✓►C市	Hunkeler Innovatio	6	19	Enishing 2	(tanua)	Wating Nearline		2014-08-09 01:10		2014-08-02 01:	10	
✓►Cü	Utimate_PostCard	7	13	Finishing 2	Manual	Walling In Ine		2014-00-03-01:10		2014-00-02-01	10	
<rp>►C B</rp>	BC PelishPuttory I	8	12	Finishing 1	Automatic	Running		2014-09-17 11 16		2014-09-18 11	16	
Showing 1 to 5 of 8 entro	es									First Previous	1 NOSE	Law





